MODEL: 53226GYSL

ASSEMBLY INSTRUCTIONS

READ AND SAVE THESE INSTRUCTIONS

UNPACK THE FOUNTAIN

YOU SHOULD HAVE RECEIVED THE FOLLOWING PARTS: BALL, PLATE, RUBBER HOSE, PUMP, PLASTIC TIE STRIP, RESERVOIR, UPPER BASE, LOWER BASE, A BAG OF RIVER STONES AND TRANSFORMER.

FOUNTAIN ASSEMBLY

1. PLACE UPPER BASE ONTO LOWER BASE AND PLACE RESERVOIR ONTO UPPER BASE.

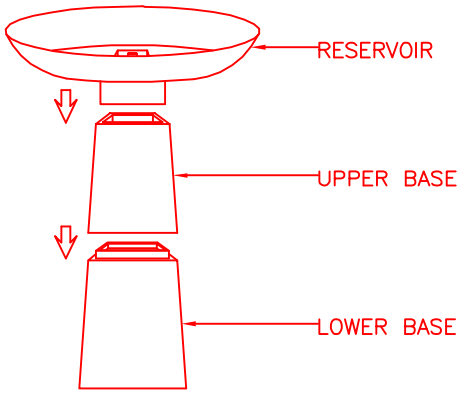

2. FEED THE PUMP POWER CORD DOWN THROUGH THE PLASTIC TUBE AND WORKING DOWNWARDS TOWARD BOTTOM OF LOWER BASE, CORD COMES OUT FROM CHANNEL ON BOTTOM OF LOWER BASE, THEN PLACE RUBBER GASKET OVER PLASTIC TUBE AND SECURE BY TIGHTENING A PLASTIC TIE STRIP (INCLUDED).

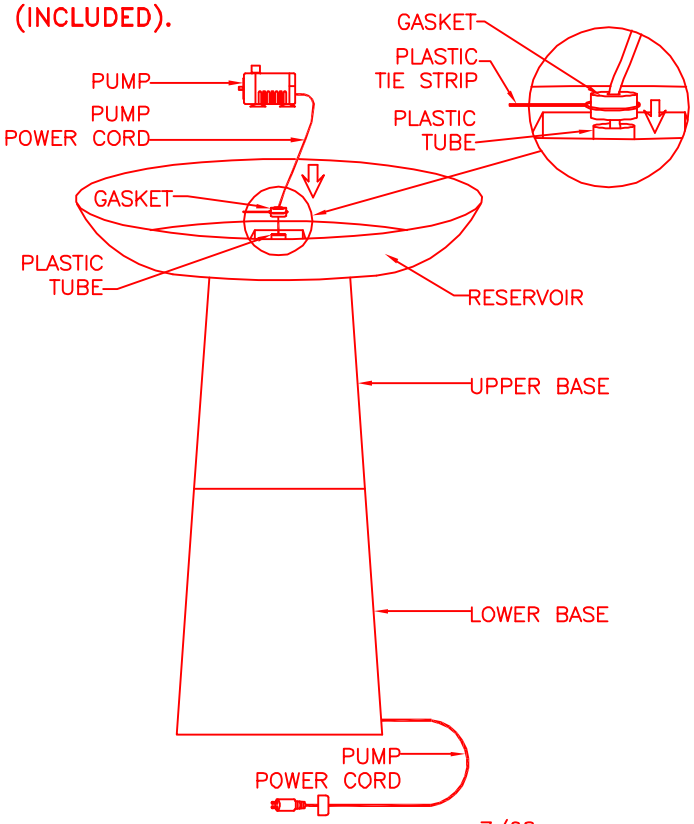

3. INSERT THE PINS OF BALL INTO THE HOLES OF PLATE.

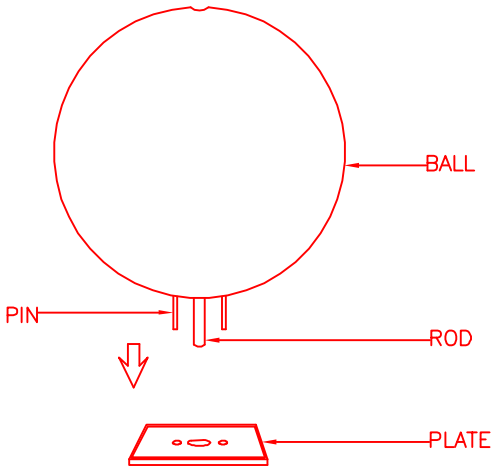

4. ATTACH RUBBER HOSE TO ROD AND PUMP, THEN PLACE BALL WITH PLATE INTO RESERVOIR, MAKE SURE THE PUMP SITS FLAT IN RESERVOIR.

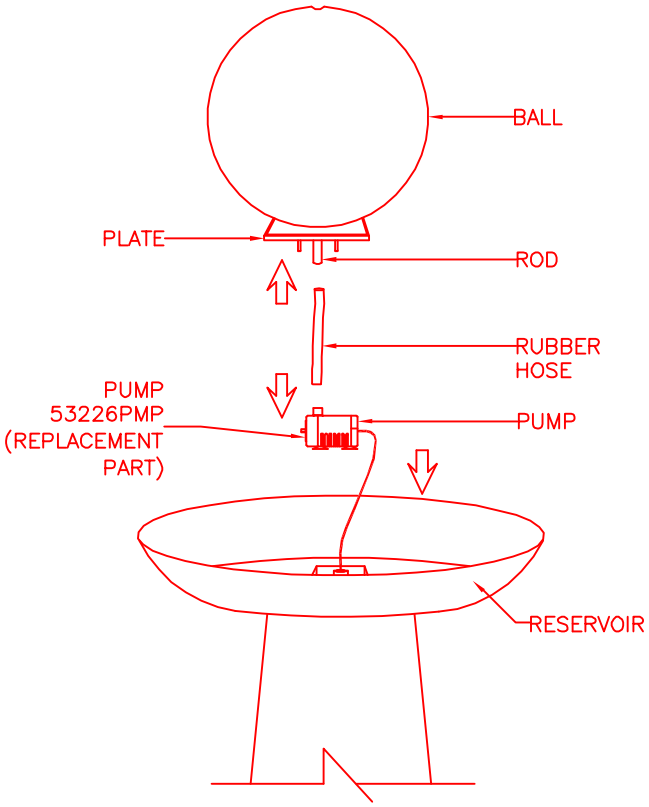

MODEL: 53226GYSL

ASSEMBLY INSTRUCTIONS

READ AND SAVE THESE INSTRUCTIONS

FOUNTAIN ASSEMBLY

5. PLACE DECORATIVE RIVER STONES INTO RESERVOIR.

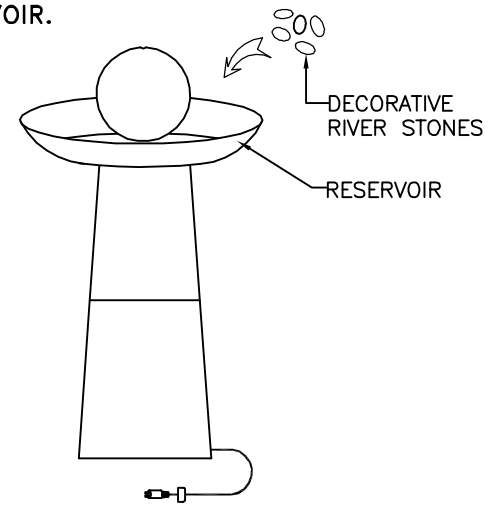

6. FILL RESERVOIR WITH 0.53 GALLONS OF WATER TO COMPLETELY SUBMERSE THE PUMP.
NOTE: DISTILLED WATER IS RECOMMENDED TO REDUCE MINERAL DEPOSITS AND BACTERIA BUILD-UP.

7. JOIN THE CONNECTORS AT TRANSFORMER AND SCREW THE CAP TIGHTLY TOGETHER.

8. PLUG TRANSFORMER INTO OUTLET, YOUR NEW FOUNTAIN IS READY FOR USE.

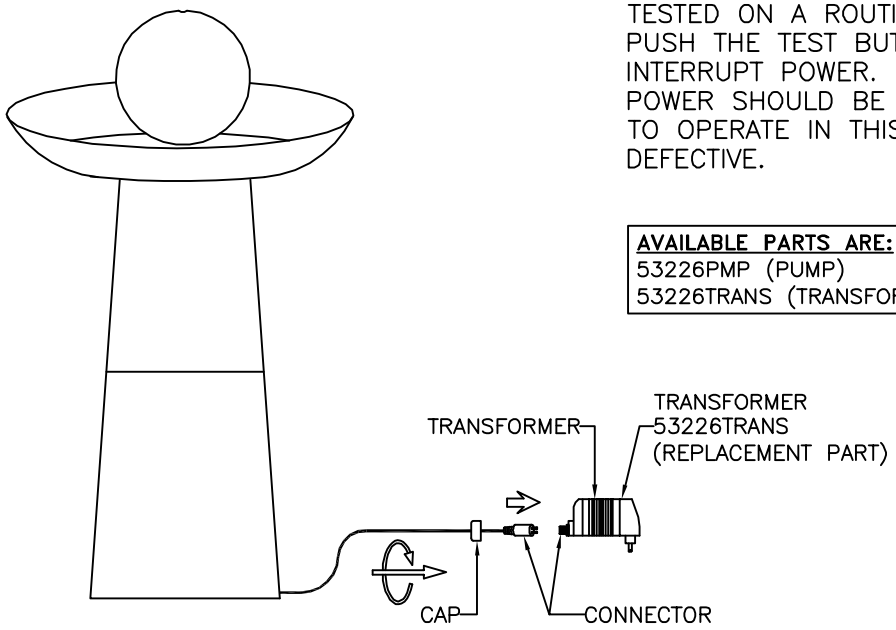

TROUBLE SHOOTING:

1. IF YOUR FOUNTAIN DOES NOT WORK, CHECK PLUG AT THE SOCKET. MAKE SURE THE PLUG IS FULLY AND PROPERLY INSERTED INTO THE WALL OUTLET.

2. NEXT CHECK TO MAKE SURE THE OUTLET IS POWERED.

3. IF THE FOUNTAIN STILL DOES NOT WORK, PLEASE CONTACT YOUR DISTRIBUTOR OR PLACE OF PURCHASE.

SPLASHING DISCLAIMER:

SPLASHING MAY OCCUR WHEN FOUNTAIN IS INITIALLY TURNED ON. PROTECT SURROUNDING SURFACES AS NEEDED.

IMPORTANT PUMP INFORMATION:

PUMP MUST BE FULLY SUBMERSED IN WATER WHILE OPERATING.

WATER:

TO REDUCE MINERAL DEPOSITS AND BACTERIA BUILD UP THE USE OF DISTILLED WATER IS RECOMMENDED.

WARNING:

* ONCE A WEEK INSPECT FOUNTAIN, FLOOR AND ADJACENT WALL FOR MOISTURE BUILD-UP AND CLEAN AS NECESSARY. THIS IS ESPECIALLY IMPORTANT FOR HUMID ENVIRONMENTS.

** THIS FOUNTAIN IS RATED FOR INDOOR & OUTDOOR USE.

*** THIS UNIT MUST BE CONNECTED TO A SUPPLY CIRCUIT THAT IS PROTECTED BY A GROUND FAULT CIRCUIT INTERRUPTER (GFCI). THE GFCI SHOULD BE TESTED ON A ROUTINE BASIS. TO TEST THE GFCI, PUSH THE TEST BUTTON. THE GFCI SHOULD INTERRUPT POWER. PUSH THE RESET BUTTON. POWER SHOULD BE RESTORED. IF THE GFCI FAILS TO OPERATE IN THIS MANNER, THE GFCI IS DEFECTIVE.

AVAILABLE PARTS ARE:
53226PMP (PUMP)
53226TRANS (TRANSFORMER)